Digital Strategy and Information Provision

We will start at 13.32 to allow participants to finish previous meetings and join the call

national**grid**

While you are waiting, please access Sli.do which we will be using for Q&A

#GTX9

Sli.do Instructions: You can access Sli.do at www.sli.do or by downloading the Sli.do app.

Once you've logged on, enter the code above when prompted.

Welcome and Opening

Thank you for joining us today Please feedback via SLIDO

Slido.com #GTX9



Who will be speaking today?

Harj Kandola Data Insights Manager **Dan Clarke** Head of Innovation, ENA **Joshua Bates** Operational Liaison Manager Emma Radley Customer & Stakeholder Specialist









Logistics



Should last for approximately about 60 min



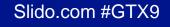
Questions and polling via slido.com #GTX9



All callers will be placed on mute



We will circulate the slides and a recording of this webinar

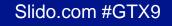


Energy Data Taskforce and ENA Data Strategy

National Grid's Digital Strategy and Action Plan

Public Domain: External Opportunities and Real World Examples





Q. Is there anything you would like the Energy Networks to provide in order to facilitate the journey to fully open source data?

October 2018





Innovate UK

Department for Business, Energy & Industrial Strategy

Energy Data Taskforce established to provide Government, Ofgem and Industry with a set of recommendations on:

How data can assist with unlocking the opportunities provided by a modern, decarbonised and decentralised Energy System at the best value to consumers.

June 2019

In June 2019 the Energy Data Taskforce published a report:

"A Strategy for a Modern Digitalised Energy System"



The Energy Data Task Force (EDTF) made five key recommendations:

- 1. Digitalisation of the energy system
- 2. Maximising the value of data
- 3. Visibility of data
- 4. Coordination of asset registration
- 5. Visibility of infrastructure and assets





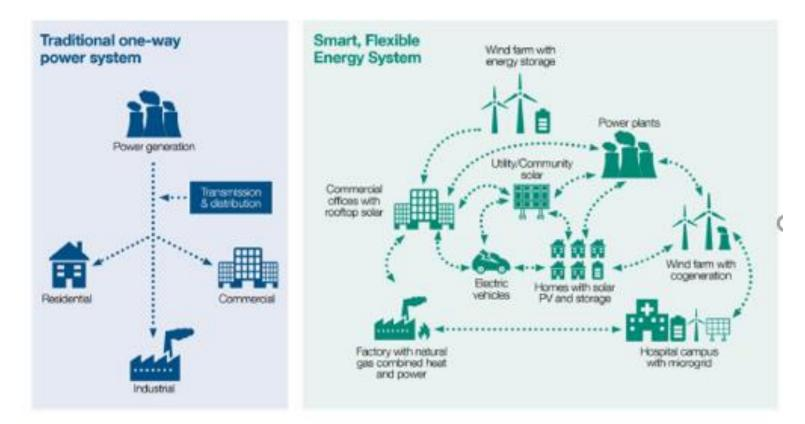
"Digitalisation releases value, opportunity and resilience, enabling decarbonisation and de-centralisation to be delivered at optimal cost for the benefit of consumers"

National Grid

Digital Data Strategy Group

Energy Network Association (ENA) has set-up a **Digital Data Strategy group** to cover Gas & Electricity across UK & Ireland.

The Data Working Group is supporting the delivery of the **Energy Data Taskforce** recommendations.



Q. Is there anything you would like the Energy Networks to provide in order to facilitate the journey to fully open source data?



Shaping the Future Of Gas NGGT Digital Strategy

nationalgrid

Q. Does your company have a digital strategy?

- Yes
- No
- Unsure

Q. If yes, how do you engage with industry regarding your digital strategy?

Our Digital Themes



Optimised System Operator

We will utilise **smart tooling** to help us understand the **drivers** and **behaviours** of our customers and the **impact** of our **actions** and **decisions**.



Operations Enablement

Our Plant Operations field force will be **empowered** to make the **right decisions** and have everything they need on their **mobile** devices



Data Driven Asset Management

We will collate **more data** on our assets than ever before and use this to **understand risk** and make **informed decisions**.



Regulatory Change

We will deliver system changes efficiently to enable a more effective commercial regime.



Market & Customer Insights

We will have **clear processes** and provide greater **understanding** of our **interaction** with customers and their needs.



Data, Insights & Al

We will have more **analytics capability** than ever before and use this to make more **data driven decisions**

Workstreams



Optimised System Operator

- New demand forecasting models
- GCS Refresh
- Gas Control Room Enhancements
- Telemetry Re-opener and Satellite Replacement



Data Driven Asset Management

- Digital Content Management
- Asset Performance Management
- Digital Asset Management



Market & Customer Insights

- Data triage process
- New data sets
- National Energy System Map
- Decision making process for new data



Operations Enablement

- Field Force Devices
- DWM Phase 2 & 3
- Asset Protection Service



Regulatory Change

- Regulation Changes
- Gemini Replatform (Apollo)



Data, Insights & Al

- Data Platform
- People Capability

Platform Enablement

- EPIC's Features Uses Cases
- Business Outcomes
- Roadmap
- Safe Agile
- Ofgem Data Best Practise
 Guidance
- Best Practise
- Net Zero



Investing in our people

We know that ability to execute our digital strategy and harness the **opportunities** that our data offers depends on more than simply investing in technology

We recognise the need for our people to have the right **skills** and environment to take advantage of our investments in **technology** and enable digital transformation.

That's why we have brought together data experts from across the business to establish a dedicated **Data Team**, a centre of excellence for all things data and a driving force in our delivery of **digital transformation**.

We are committed to growing our **capability**, ensuring that our people have the skills needed to lead our digital transformation.

As we continue onboard new technology on our digital journey, we will grow our **people** capability through training and recruitment.

We are committed to growing our capability





There is lots of data, which traditionally has been quite difficult to navigate, however we are now unlocking the value in that data.

We're working to make our data more **accessible** and insightful, by creating solutions that help our people to see and understand our data.

Example...

By making data available in a way that is easy to navigate and interpret, we are increasing the speed to insight, enabling more data-driven thinking and freeing up our people to spend more time using their skills and expertise.

There is still lots more that we plan to do with our data, particularly in terms of advanced analytics and data science solutions and our anticipation is that by being able to more easily see and understand our data, we will be empowered to identify more opportunities for these types of solutions.

Digital Strategy Update March 2022



- Customer and Stakeholder Engagement
- Ofgem Feedback
- Investment Roadmaps for Data & Data Platforms
- Creation of a separate NGGT Digitalisation Strategy in readiness for Sale

Q. Does your company have a digital strategy?

- Yes
- No
- Unsure

Q. If yes, how do you engage with industry regarding your digital strategy?

Poll Question

Q. How important is open source data to your company?

- Very important
- Somewhat important
- Not important


Q. Please explain why

Why do we publish data?

What data do we hold and why?						
Key market information	LNG					
Balancing actions and tools	Operating Margins					
Calorific Value	Price Reports					
Demand	Shrinkage					
Entry Capacity	Storage					
Entry capacity trading analysis	Supplies to the UK					
Exit capacity	Weather					
Linepack	And more!					

Why do we publish data?

- UNC special condition 8F
- Obligated data set as defined by UNC Section V9
- Following through on our responsible business charter to release data above and beyond our obligations to enable market efficiency



Governance

Joint Office of Gas Transporters	Search Newsletter What's New	٩
Events Modifications & Workgroups - Committees & Forums - Network Code - Industry Informa	tion + About Us + Help + CACoP	
Transportation Principal Document		UNC Related Documents
UNC Operations Reporting Manual Version 14 (16 October 2020)	199.35 KB	Transportation Principal Document Offtake Arrangements Document European Interconnection
UNC Data Dictionary Version 14 (16 October 2020)	821 KB	Document

MIPI Report	Data Item	Unit of Measurement	Publication Frequency (Hourly,Daily, Weekly Monthly)	Publication For (Hourly,D, D+1,D+2,M+15 etc OR ADHOC)	Approx Scheduled Publication Time	Relates to Network (NTS,LDZ or Both)	Data Source	Associated Data	Proposed Definition (MIPI)	Proposed Definition (Data Dictionary Short)	Proposed Definition (Data Dictionary Long)	Status- data still published?	First date of publication
NB05	Input Balance Requested Energy	kWh	Hourly	D-1 - D	Hourly	NTS	-	-	The aggregate Shipper requested input nominations		The aggregate Shipper requested input nominations, determined hourly from 05:30 the day ahead through to 02:30 on the Gas Flow Day. If these requests are approved by the System Operator then they will be scheduled in Gemini.	Livo	>5 Years

https://www.gasgovernance.co.uk/tpddocs

Slido.com #GTX9


Key resources available to you

Gas Ops Forums

Throughout the year, we hold regular Operational forum meetings. This forum aims to provide visibility and awareness for our customers and stakeholders to help understand and discuss the operation and performance of the National Transmission System (NTS). We also proactively invite any suggestions for operational topics that would promote discussion and awareness.

National Grid UK @nationalgriduk · 6 Nov

During October, our gas network transported enough energy to make 1.5 trillion cups of tea - 76billion kWh. A new low carbon #biomethane connection supplied enough gas to heat over 3000 homes.



Gas Operational Forums. In person (London) and Virtual (Microsoft Teams) Conference held eight times per year to discuss the UK gas industry.

1st hour: Operations and UK Gas information from National Grid

2nd hour: Guest presentations from Gas industry participants, Code modification updates, Future looking workstreams (ie Hydrogen), industry developments.

Data Community Site. For fast cycle data, discussions, debates, updates and interaction with National Grid please visit; <u>https://datacommunity.nationalgridgas.com/</u>

National Grid Website. For slow cycle data, legislation, static factual information please visit the National Grid Gas Website; <u>https://www.nationalgridgas.com/about-us</u>

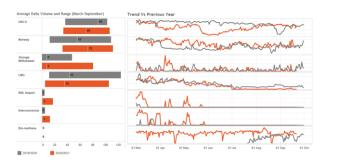
Maintenance Planning Website. For Maintenance Planning and scheduling, please visit https://www.nationalgrid.com/uk/gas-transmission/data-and-operations/maintenance

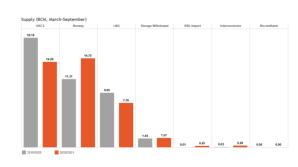
MIPI. Market information data <u>https://www.nationalgrid.com/uk/gas-transmission/data-and-</u>operations/transmission-operational-data

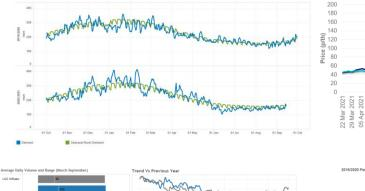
Britain's Gas Explained

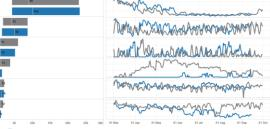
An overview of the UK gas industry, with the target audience being the general public. <u>https://twitter.com/nationalgriduk</u> or follow our personal accounts on LinkedIn

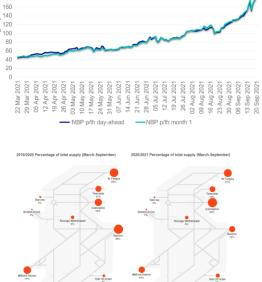
Operational Forums



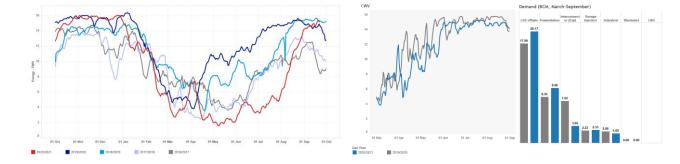








- NTS Demand
- Demand & CWV
- Demand comparison to seasonal norm
- NTS Supply
- Supply Yearly Comparison
- Supply Map
- Storage Stocks
- Prices



Free to attend, all are welcome, registration is open for all 2022 events at:

https://www.eventbrite.co.uk/e/pre-registration-2022-operationalforums-online-tickets-223354006847

Past presentations available at <u>https://datacommunity.nationalgridgas.com/key-documents/gas-ops-forum-2019/</u>

Data Community Site

We host a data collaboration platform to maximise the shared value of open and real-time information.



We mant to hear about what's incortant to you. This is your discussion board to relies questions, suggest topics and obliaburaty across the industry. The more topics suggested and the more people involved, the richer the information we can all given. This in tern increases the ability of the whole collaborative Gas Commanity to drive efficiencies and generate better outcomes for our end consumers. Talk about this site to your oblesgues across the

Note: You can start or take part in a discussion anonymously if you wish, with only the site administrators

Showing 18 existing topics





meet the needs of customers and...



Here you can find materials from Gas Operations Webinars provided in response to.



Here you can find supporting documents

for the new tool, as well as a brief

webinars here



Margins Notice Changes



Useful information A selection of documents relating to Gas

Operational Data that we hope you find.



National Grid Operational Data.



Gas Ops Forums Throughout the year, we hold regular Operational forum meetings.

- Speak to the Gas National Control Centre
- **Tutorials and guides**
- Webinar recordings of the Operational Forums and our Covid webinars
- Free data downloads









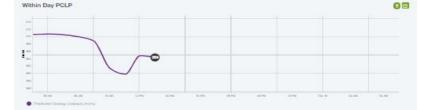
MIPI – Market Information Provision Initiative


Gas Day: 17 FEBRUARY 2021 Gas System and Market Status ANS Message 7 FEBRUARY 202 IT Systems message argene Notice Tripp 470.00 mom 258.00 mcm 248.97 mcm

Forecasted End of Day Position









ws Within Day

Data Item Explorer

Select Data Item(s)		
	Search Dat	ta Items
Image: Second		
Criteria Latest Values Applicable At	Gas Day	
Applicable For O	Date Time 💿	

All data presented on the MIPI and GMRS applications are in GB standard reference conditions. National Grid may receive data for the Interconnectors be converted before being published. Conversion factors are provided in the Help me

- **Instantaneous Flows** ٠
- **Data item Explorer** ٠
- **Prevailing View** ٠
- **Report Explorer** ٠
- **Entry Zone Graphs** ٠
- **User Defined Downloads** •

Slido.com #GTX9

Britain's Gas Explained



National Grid UK @nationalgriduk · 23 Nov

Britain's average gas demand in October was 33% higher than in September. We transported 73 billion kWh of #gas through our #gasnetwork, enough to power the London Underground for over 60 years.

nationalgrid

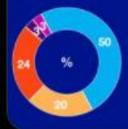
Britain's gas explained

October 2021

 Did you know? October marks the start of the new gas year. Last gas year National Onit transported DOC Delive Wilh of gas across Unitari treaugh our network of high pressure gas poweres.

October 2021

Where has the gas gone?



Distribution networks

1] 13

- Power stations
 Europe and Ireland export
- Industrial
- Storage
- A. Date care twee car transmission redwork into distribution redworks which supply trauses, teaching, off-ox, power stateme, transplants and opened on the stateme and industrial plants are connected detectly to our transmission helicents, there determine to show a solve.

October 2021

Where has the gas come from?



UK/Norway reserves 89%
 Liquified Natural Gas 10%
 Imports from Europe 0%
 Storage withdrawal 2%
 Other supply <1%
 Industriate the coded to the port of sufficient
 Other supply <1%

CK and Non-wegan offshore gas fields to gain. CK and Non-wegan offshore gas fields a gain (gas to car retrieve). Chorage alter alternative between teining and supplier gas to car network depending on total network demain.

ctober 2021

22

How much energy has been transported?

This month 73 billion kWh of energy has been transported through our network, enough energy to power the London Underground for over 60 years.



We have transported 23% more gas through our Network of high (measure gas packings in Crocker compared to September as the verter period begins. Our reams have been truey maintaining our assets during the summer months so that we are ready to suggly listants energy reads. Involved. The verter.

·Υ,

How much energy has been transported?

...

This month 45 billion kWh of energy has been transported through our network, enough energy to power Wembley Stadium for over 1.8 million match days!

Did you know? June saw the start of the Euro 2020 football tournament. These large stadiums use around 25,000 kWh of electricity on match days. This month the energy equivalent of the gas transported through our network would be enough to power over 1.8 million stadiums on match day.

July 2021

How much energy has been transported?

This month **48 billion kWh** of energy has been transported through our network, with a total volume of over four thousand million cubic meters, enough gas to fill Wimbledon's Centre Court over fifty thousand times.

Did you know? National Grid calculates and monitors the volume of gas being transported through our network of high pressure gas pipelines in "million cubic meters", whereas the gas being delivered to domestic properties and alike is measured as energy (kWh). The Calorific Value of the gas is also closely monitored, which is used as part of the energy calculations.

August 2021

How much energy has been transported?

This month **49 billion kWh** of energy has been transported through our network, enough energy to power the Tokyo Olympic games over <u>600</u> times.

Have you heard about FutureGrid? National Grid is working alongside project partners to build a hydrogen test facility in Northern England. This test facility will enable us to determine how hydrogen could be an alternative to natural gas. You can find out more about FutureGrid and the project's progress on our website nationalgrid.com.

Slido.com #GTX9

Data Triage - Centralised Data Request Form

- Creation of **centralised data request** form, hosted on ENA website, and request triage process
- You can still directly contact the relevant networks

ena

Data Triage Playbook Overview and Summary Guide

March 2021 Version 1

The voice of the network:

Data Triage Playbook

Creation of data triage playbook to guide networks from point of receiving request to responding to requestor. Steps in guide include:



Data Request Form

You can use this form to request any type of data from UK energy network operators.

This request form is in the Proof of Concept phase - data will not currently be delivered as part of this request process.

Energy Networks Association processes these requests on behalf of the Data and Digitalisation Steering Group to gather insights into a standardised approach for handling data requests. The information you provide is managed in line with our privacy practices (<u>https://www.energynetworks.org/privacy-policy</u>)

Please note that this request form does not allow you to save progress and continue later.

If you are having difficulties completing this form, please contact Elena Theodorou at elena.theodorou@energynetworks.org

* Required

Requester Information

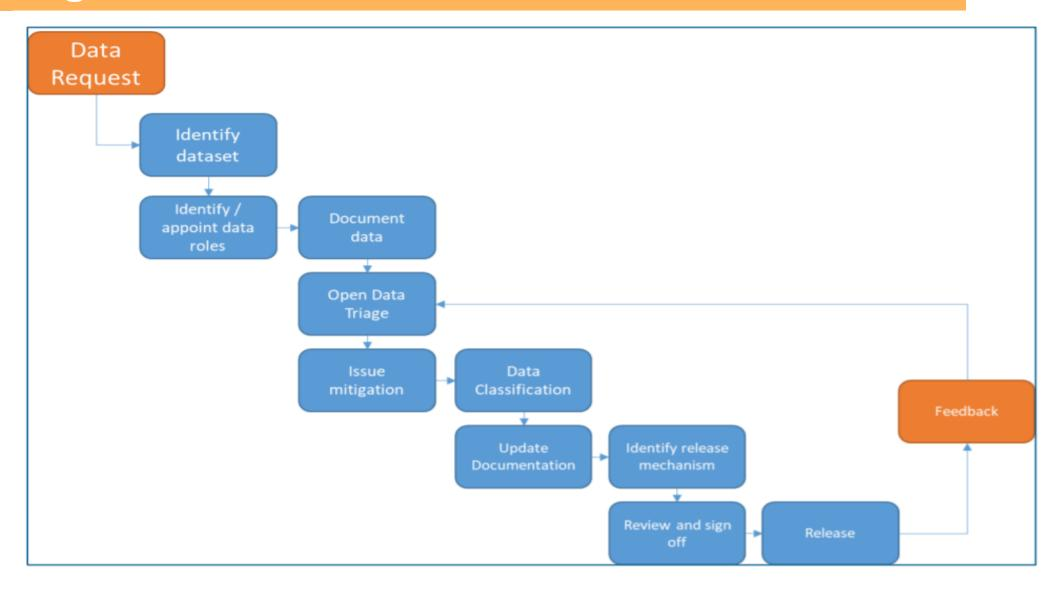
Please provide details about yourself and your organisation

1. Full Name *

Enter your answer

- **Documenting** data metadata and data dictionary
- **Classifying** the data Open, Public, Shared, Closed
- Redocumenting data updating existing document with results from triage
- Identify **release mechanism** how should data be shared
- **Feedback** how effective was the process for the requestor

Data Triage - Process Overview



Slido.com #GTX9

A usable dataset is likely to be centred around:

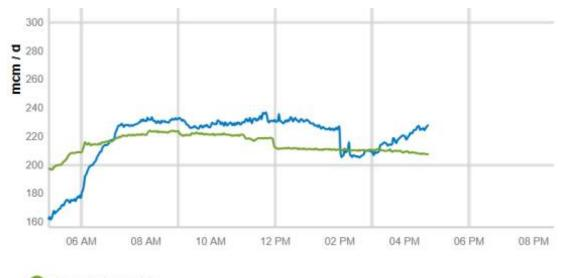
- Data source
- Subject of data
- Time and granularity
- Location
- Other logical categorisations

Benefits

- Anyone can request data sets
- Ensures that request is targeted to the relevant provider
- Relevant provider is obliged to demonstrate auditable investigation
- Data becomes public
- Allows multi-network requests

	Status	
Power of compressors	Request for a static data set on information about the power rating of compressors on the National Transmission System to inform university research.	Data set available on National Grid Website
Instantaneous Linepack	This will provide a live view of the linepack within the NTS system and how it is being used due to the supply and demand mismatch. This could provide insight into how different supply and demand profiles can impact linepack utilisation.	Live on MIPI Oct 21
Final Actual Demand at site level (D+6)	This data will complement the data already published at D+1 and will improve data quality to allow model dataset training	Expected Jan 22
Pressure forecasting for points on NTS	Request for forecasting pressures at various points in the National Transmission System requiring investment into hardware and simulation software.	Information not currently available, incorporated into Data transparency paper 2022
Live operating pressures on the NTS	Undergoing Triage currently, validating against legislative requirements and commercial restrictions.	Operating Pressures – Undergoing Triage

Data Triage - Instantaneous Linepack example (MIPI)



Supply (mcm/d)

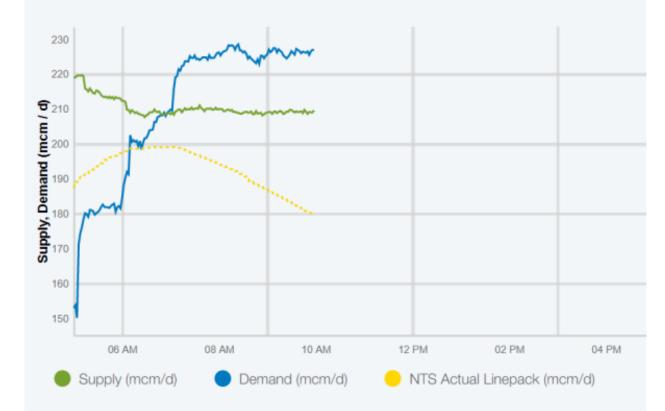
Demand (mcm/d)

	Instantaneous NTS Demand Flow								
Total Demand Data	12:48	12:50	12:52	12:54	12:56	12:58			
NTS Demand Flow	255.19	256.20	254.91	254.24	252.05	252.06			

Total Demand

		Instantaneous NTS Actual Linepack Flow							
NTS Actual	NTS Actual Linepack	12:48	12:50	12:52	12:54	12:56	12:58		
Linepack	NTS Actual Linepack	420.00	380.00	390.00	399.00	410.00	420.00		

Supply, Demand and NTS Actual Linepack



Slido.com #GTX9

Q. How important is open source data to your company?

- Very important
- Somewhat important
- Not important

Q. Please explain why





Slido.com #GTX9

Thank you for joining us today

Keynote speech	Complete	Watch again
Future of Gas	Complete	Watch again
Innovation – broadening the horizon	Complete	Watch again
Gas Market Plan	Complete	Watch again
Transitioning to a hydrogen backbone	Complete	Watch again
Managing methane emissions	Complete	Watch again
Supporting regional hydrogen transitions	Complete	Watch again
Understanding the skills needed for a net zero world	Complete	Watch again
Digital Strategy and Information Provision	Complete	
Operating the network	Wed 08 th Dec 10.00 – 11.00	Register here
Gas Emergency Frameworks Overview	Thu 09th Dec 14.00 – 15.30	Register here
FutureGrid 2021 Progress report	Tue 14 th Dec 10.00 – 11.00	Register here
Annual Network Capability Assessment Report	Wed 15 nd Dec 10.00 – 11.00	Register here

What next?



You will receive the recording and material from today's session



If you have any further questions or would like to discuss anything specific please get in touch with <u>Box.OperationalLiaison@nationalgrid.com</u>



Feedback is important to us, therefore if you have not already taken part, we would like to put you forward for a survey



Thank you for joining us



nationalgrid