#### Winter Outlook 2014 / 15







Ofgem Winter Outlook Seminar 28<sup>th</sup> October 2014 Cordi O'Hara – Market Operation Director

#### **Energy is headline news...**



EDF Energy shuts three UK nuclear reactors after fault found



Ukraine crisis: Russia halts gas supplies to Kiev



Fire hits Ferrybridge power station

Fifteen fire crews attend blaze at power station in West Yorkshire operated by energy giant SSE





B|B|C

Didcot B power station fire: Half of site out of action

nationalgrid

National Grid to contract for new balancing services



### Our stakeholders' views underpin the Winter Outlook Report



Enhanced and broadened stakeholder participation

Stakeholder feedback has driven the improvements in analysis and content of report

**Enhanced security of supply analysis** 

Easier to understand with more summaries and simpler explanation

We will continue to develop the Winter Outlook Report based on stakeholder feedback...we want to hear from you!

### **Gas Outlook**



Secure gas supplies under normal conditions...

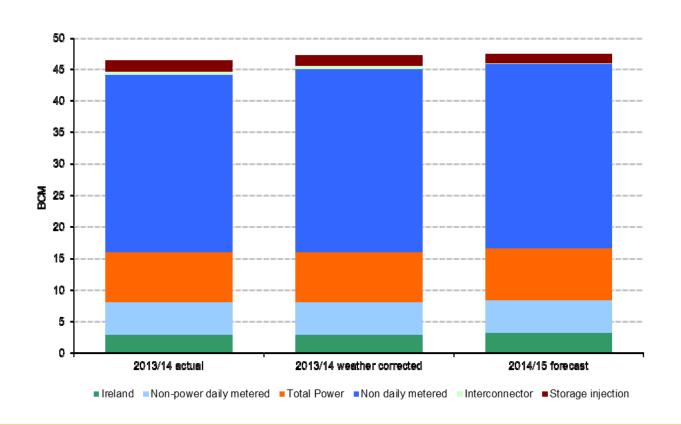
Gas market is well supplied and able to cover any cold spells.

Gas supplies, storage and network capacity well in excess of maximum expected demand.

Supply interruptions from Russia pose a low risk to UK energy security.



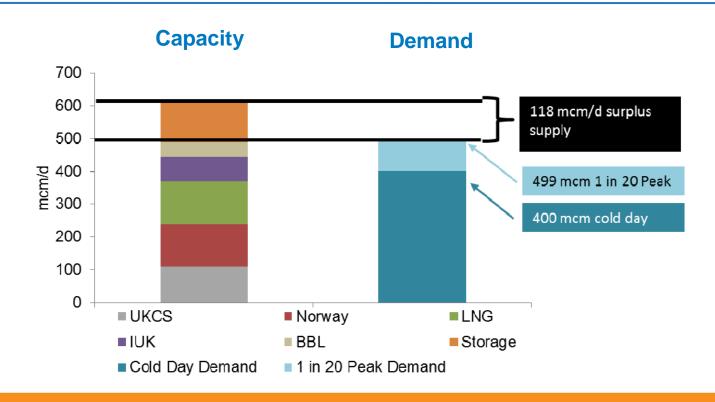
### Winter gas demand expected to be similar to last year



- Non Daily Metered (NDM), Daily Metered (DM) and Industrial to remain flat.
- Small increase due to expected rise in demand from power generation.



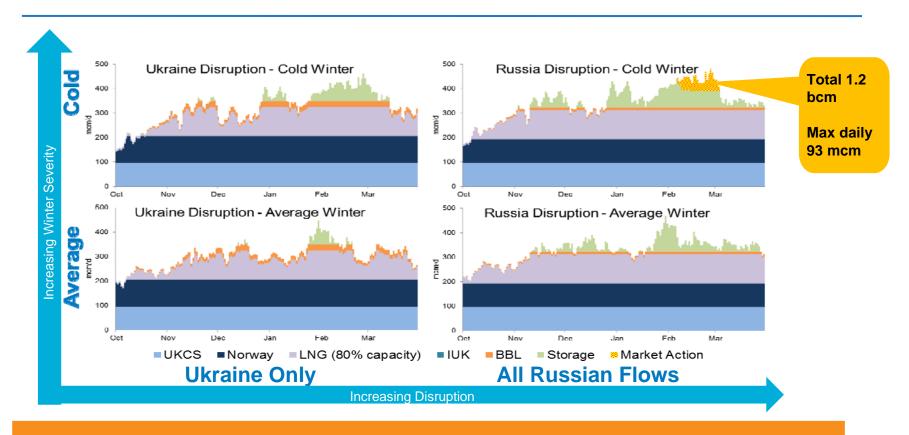
### There is sufficient capacity and diversity of supply to meet 1 in 20 peak conditions



- Highest potential demand is 499 mcm/d at 1 in 20 conditions.
- Potential supply, including storage, of 617 mcm/d.
- This allows significant flexibility for gas to come from either the continent or LNG.



### Russia/Ukraine tensions pose a low risk to UK gas supply



- Stress tests show that most scenarios can be accommodated as business as usual
- Only cold winter and full Russian supply disruption would require further market actions

### **Gas Summary**



### **Electricity outlook**



#### Electricity margins are expected to be tighter than last year, but we have the tools and services in place to balance the system

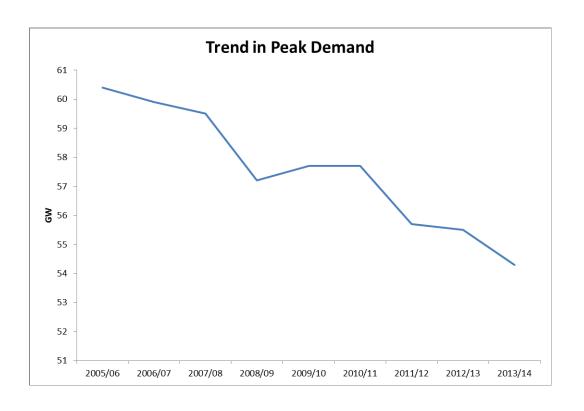
nationalgrid

Recent generator capacity reductions make this year more challenging than last.

New balancing services will enable National Grid to manage tighter margins.

There is no room for complacency, but we have the right tools in place.

#### **General trend in peak demand is downwards**



Demand Forecast (GW)	2013/14	2014/15
Average Cold Spell (ACS - Restricted)	56.3	55.0



### The Secretary of State has set a new Reliability Standard and method

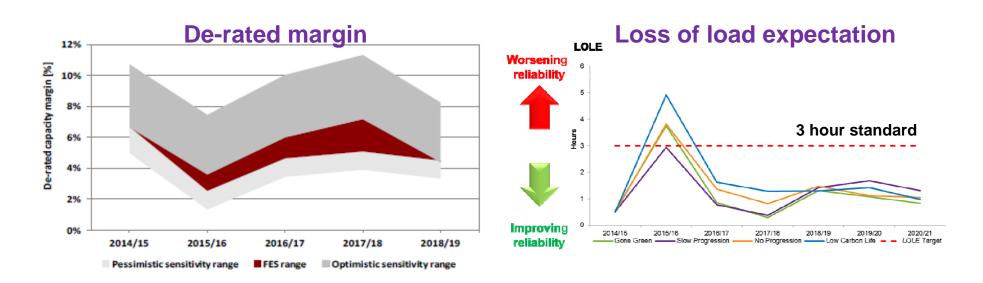
## Loss of Load Expectation (LOLE)

- Stochastic model for whole winter view, and multi year view.
- 3 Hour Reliability Standard set by Secretary of State.
- It means on average how often we would have to use our reserves.
- Informs Capacity
   Assessment, EMR Capacity
   Mechanism and New

#### **De-rated Margins (%)**

- Operational measure for weekly assessment used within winter.
- More granular, near time.
- De-rates generation capacity to take into account breakdowns.
- Outages considered separately, based on supplied data.

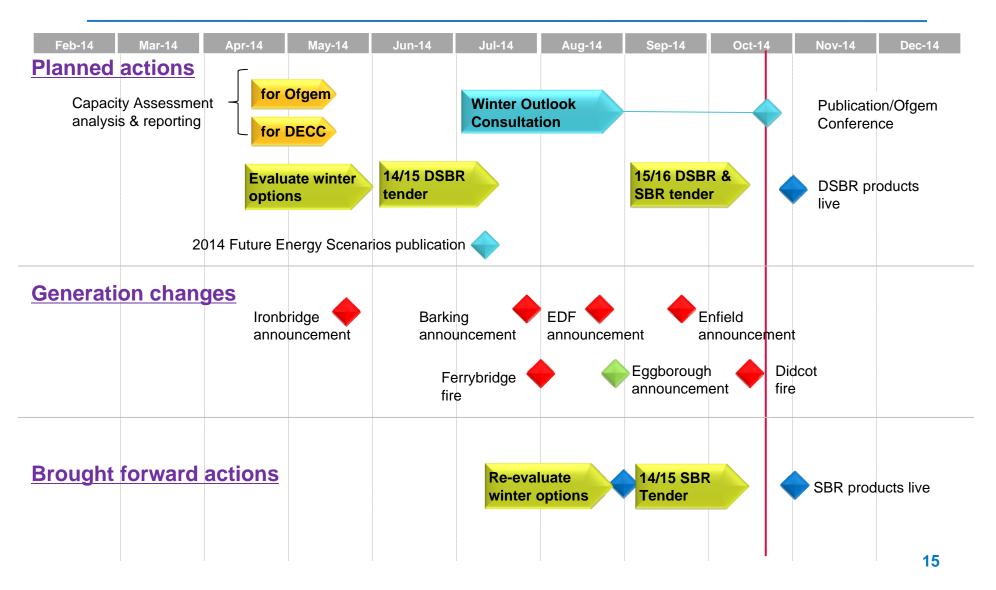
# The June Electricity Capacity Assessment Report national grid showed a range of potential margins, and loss of load within standard for this winter...



Ofgem Scenario	2014/15 De-Rated Margin (%)	
Optimistic	8 - 11	
FES Range	6.5 - 6.7	
Pessimistic	4.2 – 5.4	
LOLE	0.5 hours	

# Since then the generation picture has evolved and we have responded by accelerating the deployment of Supplemental Balancing Reserve

### nationalgrid



#### New balancing services are now in place...

### Demand-Side Balancing Reserve

- Tender in July
- •431 sites participating

### **Supplemental Balancing Reserve**

- Tender in Sept
- •3 power stations offered contracts

1100MW of additional reserve capacity will be available as a last resort to meet tough winter peak conditions

#### De-rated margin for the whole winter...

Total Generator Capacity	71.1 GW
De-Rated Generator Availability	58.2 GW
ACS Demand + reserve	55.9 GW
De-Rated Winter Margin	2.3 GW
De-Rated Winter Margin %	4.1%
Loss of Load Expectation	1.6hrs
Post DSBR/SBR De- Rated Winter Margin %	6.1%
Post DSBR/SBR Loss of Load Expectation	0.6hrs

In addition to the new products, we have a range of operational tools to manage the arm operational tools to manage the system

1	Market Actions	Communication (NISMs)	
		Interconnector Trading	
		Market provision of capacity	
		Non BM STOR	
2	New Balancing Services	DSBR and SBR	
3 Emerger Actions	Emergency Actions	Voltage Reduction	
		Max gen service	
		Interconnector emergency assistance	
		Demand reduction	

### **Electricity Summary**

