

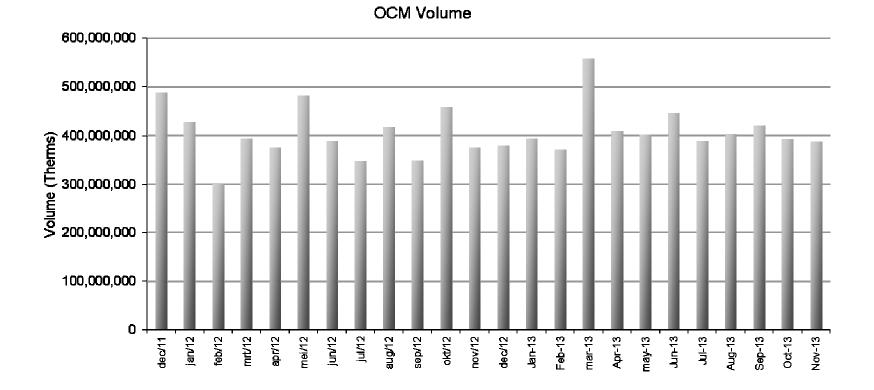
ICE Endex UK Gas update

December 2013, London

Volumes per month since December 2011

Average monthly volume:

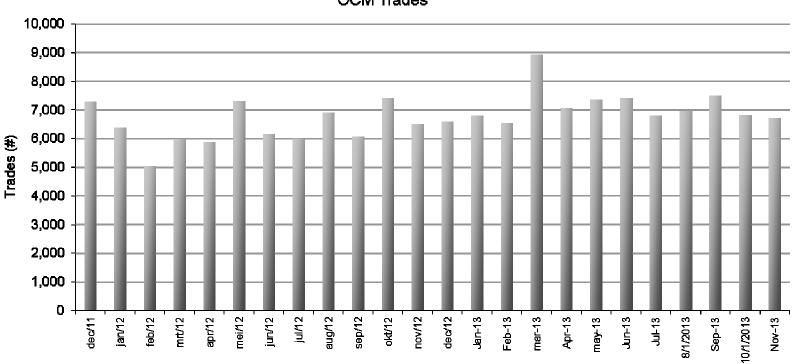
405,798,000



ICE Endex

Trades per month since December 2011

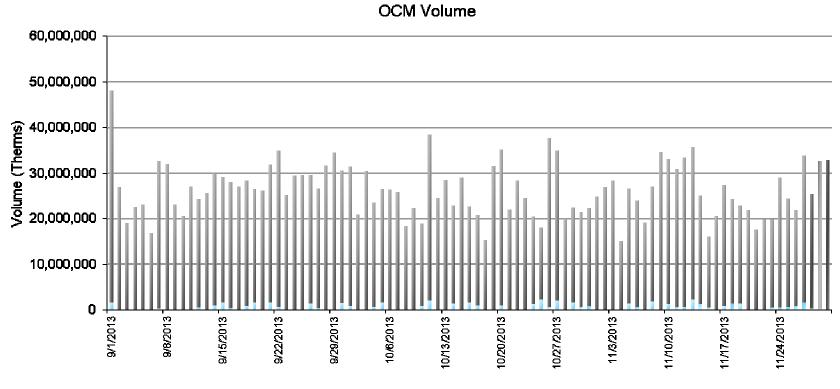
Average monthly number of trades: 6,760



OCM Trades

Daily volumes Sep-Nov 2013

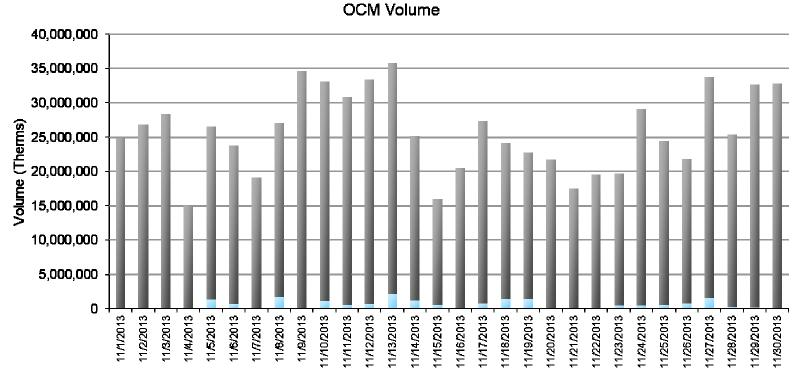
Shippers % share of volume:97.9%NGC % share of volume:2.1%



National Grid Shippers

Volumes November 2013

Highest volume:	17,875,000 (13 November)
Lowest volume:	7,496,000 (12 November)
Average total daily vol:	12,883,167
NGC share of volume:	2.25%

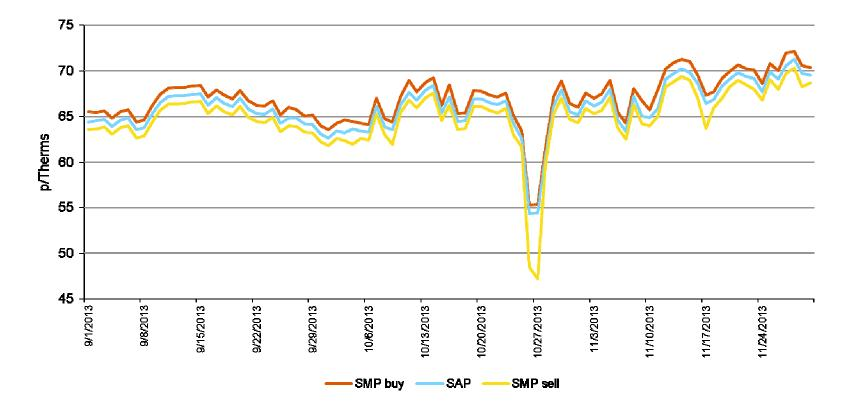


National Grid Shippers

Sep-Nov 2013 Daily SAP/SMP prices

Highest SMP buy: Highest SAP: Highest SMP sell: 71.11 p/th (28 Nov) 71.25 p/th (28 Nov) 70.31 p/th (28 Nov) Lowest SMP buy: Lowest SAP: Lowest SMP sell:

55.25 p/th (26 Oct) 54.38 p/th (26 Oct) 47.20 p/th (27 Oct)



ICE Endex

Points of interest

- > Spot market tech migration coms have commenced for continental spot markets.
- > Three phase approach
- > Phase 1 TTF & ZTP go live May 1st.
- > Phase 2 OCM separate project stream dates TBC.
- > Phase 3 Collateral & Settlement Date TBC.
- > Comms for Phase 2 to confirm roll out details will be communicated shortly.

Thank you If you have any questions please contact Christian Moger Christian.Moger@iceendex.com

DISCLAIMER

The information contained in this document ("Presentation") has been prepared by ICE Endex and is subject to change without notice. Copyright and intellectual property right protection exists in this Presentation and it may not be reproduced, distributed or published with any third party, in whole or in part, without the express prior written permission from ICE Endex. All rights are reserved. While reasonable care has been taken to ensure that the information contained herein is true and accurate, ICE Endex makes no representation to its correctness, reliability or completeness including likelihood of achievement or reasonableness of any forecasts, prospects, returns or statements in relation to future matters that may be contained in this Presentation. Neither ICE Endex or any of its directors or employees accepts any liability in respect of the information contained in the Presentation or for any loss arising from the use of this Presentation, its contents or otherwise arising in connection with it. This Presentation does not constitute an offer, invitation or recommendation to any transaction and neither is it to be taken as any form of commitment on the part of ICE Endex to proceed with any transaction.

ICE Endex