

Shaping our T3 Plans

Stakeholder Engagement Workshop 8th May 2024 1111/1811



Purpose of today

Today's aim is to provide you with an overview of the inner workings of our forming T3 business plan. We're eager to hear your thoughts regarding the risks and opportunities involved and how these could impact your area. Your input will play a vital role in refining our T3 submission.

If you have questions or reflections you'd like us to consider more closely after the presentations, there will be further opportunity to discuss a topic at a more detailed level with the relevant team.

nationalgrid

Sara Habib Head of Future Price Controls

Agenda: 8th May 10:00-13:15

Registration	9:50-10:00	Leigh Lipton	
HOUSE KEEPING, WELCOME INTRO		Sara Habib	
Welcome and Introduction to our T3 business plan	10:00 – 10:10	Head of Future Price Control	
SESSION 1. Network Design approach			
PRESENTATION			
Our Network design approach, framework, considerations, risks and opportunities.	10:10 – 10:30	Ben Haggerty-	
Q&A + Poll	10:30- 10:45	Future Network Blueprints Manager	
SESSION 2 . Asset operations			
PRESENTATION	10:45-11:00	Jon Hennah - Asset Management Director	
Our asset strategy including investment decisions to build our T3 Plan. Q&A + Poll	11:00-11:10		
SESSION 3. Connection	11.00-11.10		
PRESENTATION.			
Our approach to setting the T3 baseline for DNO demand and embedded generation connections	11:10-11:30	Wayne Mullins Connections Strategy Development Lead	
Q&A + Poll	11.30-11:40		
COFFEE BREAK	11:40-11:50		
SESSION 4. Responsible business			
PRESENTATION Our responsible business strategy, that will influence our plan.	11:50-12:10	Anna Turrell	
Q&A + Poll	12:10-12:20	Responsible Business Manager.	
SESSION 5. Our Digital strategy			
PRESENTATION Validate that the digital priorities in the investment plan are targeted in areas that have clear line of sight	12:20-12:35	Sarah Milton–Hunt	
to cross industry priorities		Chief Information and Digital Officer.	
Q&A + Poll	12:35-1245		
SESSION 6. Our Innovation strategy			
PRESENTATION Our innovation strategy and how it influences our T3 business plan.	12:45-13:00	Gary Stockdale	
Q&A + Poll	13:00-13:10	Innovation Manager	
WRAP UP AND NEXT STEPS	13:10-13:15	Akram Farook	

Session 1: Network Design Approach

Ben Haggerty - Future Network Blueprints Manager

10:10 - 10:30

We are living a new context now



Generation

Generation dominated by renewable sources, particularly offshore wind and solar (+ batteries)

Not just traditional large combustion plants anymore!

Demand

Expected growth to meet decarbonisation needs of sectors such as transport and heating

Not necessarily yet manifesting



Network Capacity

Delivery of significant upgrades and extensions to National Grid Electricity Transmission's networks

5 times more transmission lines than we have built in the last 30 years. And 4 times more for marine cables



Ageing Assets

The scale of new transmission infrastructure required, as well as the need to replace and upgrade a significant proportion of the built network over the coming decades

~1200km of reconductor need



Industry Process change

National Energy System Operator: Its role is to provide a view of the whole energy system and facilitate net zero, whilst maintaining the system's resilience and affordability

Focus will be in network planning

Interim Processes

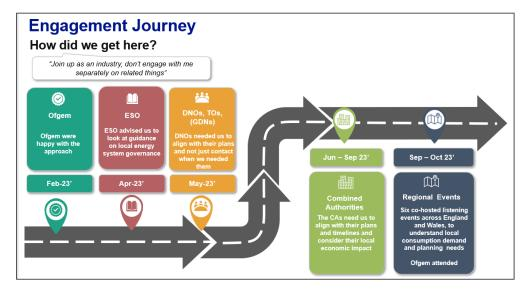
Transitional Centralised Strategic network Planning: Refresh of the onshore works of the selected offshore options, combining onshore and offshore network needs.

This is still an incremental approach, therefore needs more... 5

National Grid

How we shaped our approach

We know through previous stakeholder engagement, industry changes and closer insights from our own electrical transmission grid that **each** region of the network has unique and independent requirements, this led to us initially creating 'regional areas'.



This engagement has allowed us to develop 3 key areas:

We spoke to OFGEM, the ESO, DNO's and other TO's to shape our approach to this regional engagement, this helped make the decision to **show up at our regional events as 'Networks'** showing solidarity and a joined-up approach between us all.

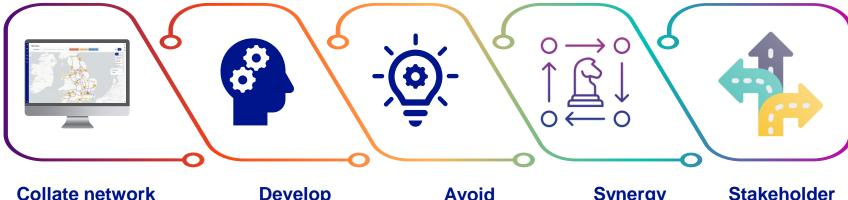
Through early engagement we realized **gaps were still present which we needed to explore**:

- Granularity of decarbonisation plans from local and combined authorities,
- Large industry plans and new technologies
- Better understanding of the over subscribed connections queue.
- Industry changes which may impact the network planning (Regional Energy System Planner - RESP).
- New relationships and partnerships We have been able to build on previous relationships in some areas and also create new links which weren't
 there previously. This has allowed us to begin to identify whole system opportunities, for example we are exploring district heating of homes near St
 Johns Wood in London by using waste heat from National Grids transformers and cable tunnels.
- 2. Stakeholder Priorities We now have a better understanding of the priorities our stakeholders want us to apply when developing the network. These are being embedded into our decision making.
- 3. Key considerations We also got insight on key considerations we should apply when developing network options, for example; 'having a capacity rich network'. These are being embedded into our Network Strategy Design Principles.

National Grid

This allowed us to then create, and begin to take, a principle-based approach to investments in T3 (and beyond). Using a new network planning methodology where we bundle investment drivers together creating site and circuit strategies.

Strategic Optioneering Process



Collate network drivers together

- Pulling our network drivers into one single place.
- Automated against governed data sources.
- Looking out as far as possible into the future (ambition to 2050)

National Grid

Develop strategic options

- Meet identified network needs
- Clear methodology to differentiate between timing and need.
- Use the richness of stakeholder intelligence to shape anticipatory
- investment Future proofing the network.
- Ability to apply cost assumptions to the options including potential constraint costs and delay costs

Avoid reinforcement through innovation

- Opportunities to improve network operability within
 - regions. New technology onto the network.
- Possible synergy opportunities across the load and non-load plans.

sharing

· Review strategic plans with stakeholders

Synergy

opportunities

- Joint optioneering between networks
- Avoid costly disruption of repeated network outages
- · Future proof our investments against a robust forecast of demand growth.
- Finding broader opportunities such as Socio – Economic

Network risks or deliverability challenges identified?



Move forward to driver development

Baseline network drivers

Complex multiinvestment site strategies.

Governance through business units

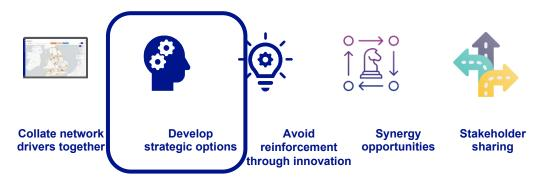
Governance through Heavy **Scrutiny Team**

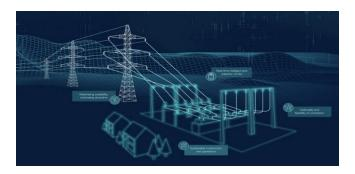
7

Investment through appropriate Regulatory Framework

Strategic Optioneering

When developing these options, we have key enablers which ensure we remain consistent in our approach. Examples of these include:





NGET Network Strategy

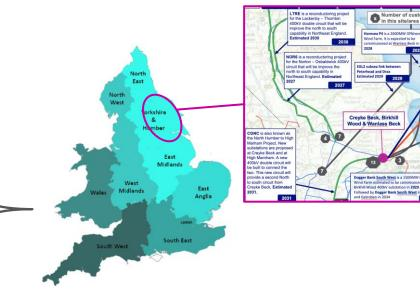
Providing **Planning Principles**, and **Network Design Principles** from which we approach our investments.

Things like building enabling investments, do it once, once do it right and whole system thinking, plus sustainable construction and Intelligent substations ready for the future.



Asset Management Strategy

Providing a holistic set of practices and capabilities for any types of asset over their whole life cycles. Providing guiderails to **act on synergies** with load related plans for new customers or new strategic infrastructure while also ensuring the network is resilient. Allowing us to better understand whole life costs against our updated approach.



By then mapping these options at regional level it begins to surface conflicts or constraints to explore further.

National Grid

Site and circuit strategies

Please let us know what else we should consider using the link:

- Have you any suggestions on our approach?
- (DNOs) What should we consider to help make this strategic planning alignment work for you? (format, frequency, topics etc)

Page 4 or 5 (DNO

Using our regional understanding, we can then shape site and circuit strategies.

• At strategic timescales we want to set long-term intents for the sites and circuits. This will help us understand when the right timing for network drivers should be delivered in consideration with everything else happening.

Codification and logic principles set will help us to shape these site and circuit intents in a more automated way due to volume.

• We can then test these strategic intents with our stakeholders, for alignment and transparency to help others develop their plans.

Recognizing change is almost certain we need to ensure we lean in closer to where this change is most likely to occur, for example the connections landscape and demand growth.

 Longer term rebuilds and new sites triggered may be opportunities for us to signal energy hubs for customers in the future and/or landing points for large strategic infrastructure to move bulk power across the network.

Rebuild of sites and building of new sites have relatively long lead times, ensuring we maximise benefit of these during design for efficiency purposes and consumer benefit is essential. Stronger strategic optioneering will support this.

• We then take these investments through our Investment Process to develop.


Through which we apply our Network Strategy design principles for consistency. There will be more project specific engagement on these investments including stakeholder and community engagement to shape the design.

Q&A and Poll

Network Design Approach

10:30 - 10:45

Q&A



To what extent do you agree/disagree with the following statement:

"I broadly support the approach being taken to form site and circuit strategies "

- a) Agree
- b) Somewhat agree
- c) Neither agree nor disagree
- d) Somewhat disagree
- e) Disagree

What would be one core thing you need us to consider when working with you to refine these strategies?

(Word cloud)

Session 2: Asset Operations

Jon Hennah -Asset Management

10:45 - 11:00



What does our asset strategy look like for RIIO-T3

Why we are talking to you...

We'd like to talk to you about our asset strategy for RIIO-T3.

The energy landscape has changed significantly since our T2 submission 5 years ago.

We need to think longer term beyond the 5 year price control if we are to ensure our system is fit for the future, meets our Net Zero commitments, flexible in a changing energy landscape in an affordable way for consumers.

What have we learnt from RIIO -T2

We are delivering a different plan to that expected at the start of T2. We have used the flexibility of the price control to respond to customer needs (more connections) and changing environment (more cyber) and are scaling up our delivery capability in line with that needed for Net Zero. We have done this without sacrificing delivery of asset health, continuing to deliver increasing numbers of asset health interventions each year.

This isn't easy to see in reporting or hear in our conversations - the nature of the work doesn't draw a crowd like LPT2 or the first solar farm to connection at transmission voltages – but the vital work continues and is reflected in the reliability figures consumers enjoy.

Delivering a different plan from RIIO -T2

Fewer Asset Health Interventions

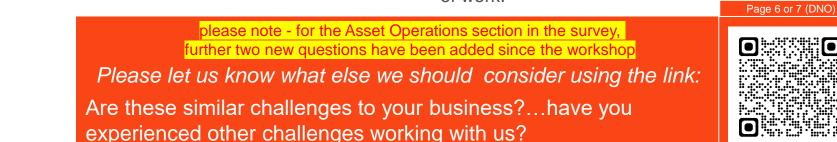
- Supply Chain lead times were slow to recover following Covid-19
- Impact of war in Ukraine further impacted lead times for key transmission equipment. Surge Arresters lead times for example are nearly 2 years.
- Industry wide resourcing challenges has impacted our ability to deliver the volumes of work we need.
- Accelerated connection dates for customers and net zero.
- Complexity of system access with outage availability, proximity outages, DNO/DSO coordination, short notice cancellations, short notice disconnection requests
- Plan churn from over running customer schemes leading to replan of asset management work, outages, resource etc.

Different mix of asset health interventions

- Cyber risk environment has changed
- Better condition information on assets
- Refurbishment support limited for some asset types.
- Supply chain engagement to move with our needs such as SF6.

Resource

- Industry wide resourcing challenges for example smaller OHL contractor resources
- The resource skillset has changed due to nature of work changing. Need more engineers for the connection schemes. Challenges with retention with competing industry roles
- Time to train to competency is slower that the deliverability rate of work.



National Grid

14

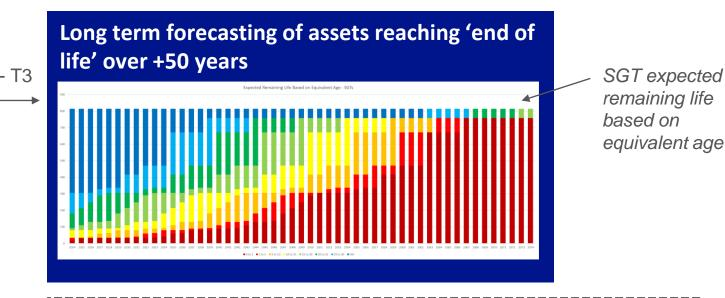
A coordinated strategy to asset health – long term view

RIIO -T2 approach:

Determine a volume of interventionFor RIIO- T3drivers based on Health and Risk------

- Time in service vs. anticipated life
- Condition
- Duty
- Operating Environment
- Family Susceptibility
- Obsolescence
- SF6 Top-ups (where applicable)

70,608 total number of assets



This has allowed us to identify the volume of asset interventions required to manage health over the short-term (0-10 years) and long-term (0-60 years), so we could mitigate 'undeliverable' peaks in future intervention requirements. Short-term drivers tend to have lower uncertainty (asset specific condition) than longer term.

A coordinated strategy to asset health – managing risk

Managing risk and prioritisation

In T3, we continue to use monetised risk but we have complemented this with the use of simpler, discrete risk categories. These enable the magnitude of health, criticality and risk to be understood for any single asset without the need of the context of the whole population.

We've developed a new risk scoring system that splits health severity and criticality into 5 categories.

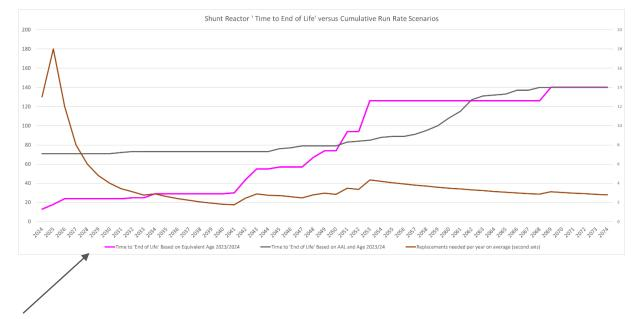
For criticality components these were:

• Consequence Values (Safety, System, Environment and Finance)

		Criticality				
EOL	EOL Cat	1	2	3	4	5
0-34	1	Low	Low	Low	Low	Low
35-59	2	Low	Low	Low	Low	Medium Low
60-79	3	Low	Medium Low	Medium Low	1edium Hig	High
80-95	4	Medium Low	1edium Hig	High	High	Very High
95-100	5	Aedium Hig	High	Very High	Very High	Very High
	-					

• Probability of an event

This view enables us to focus our T3 volumes on the highest risk assets (anchor points for our plan) with greater flexibility on lower risk elements. This will likely require different regulatory mechanisms to be defined, but likely reopeners for low confidence items.



Shunt Reactors mapping of Time to End of life Risk Probability and Replacements Need Per Year.

Optimising the way we deliver our work

For optimising our investment options, for T3 we need to consider the following:

- Specific asset type treatment for example refurb options for some air blast circuit breakers are no longer available and therefore replacement is the only viable investment option when reviewing asset type in isolation.
- Requirement differences between site and regional for example regional power flow boundary constraints that limit outage availability might mean offline rebuild is a better option in the long term. We are doing this via the use of an optimiser tool called Copperleaf for whole transmission network study.
- **Better understand our decision drivers** for example better coordinate our load and non load drivers at an individual site, regional and whole network.
- **Looking beyond RIIO-T3** our health and long term planning is looking out to 2050 to build into our regional strategies. If we have identified a rebuild before 2050, we are using our whole life tool to undertake a full cost benefits analysis.

Investment Options Analysis	То 2035	2035 to 2050	2050+
Baseline Option:	Feasible?	Feasible?	Feasible?
'Do Nothing'	Worth it?	Worth it?	Worth it?
Option 1:	Feasible?	Feasible?	Feasible?
In-situ, Incremental Asset Refurb and Replacement with Substation Extensions As Required	Worth it?	Worth it?	Worth it?
Option 2a:	Feasible?	Feasible?	Feasible?
In-situ, Incremental Rebuild of the Site (using existing site footprint) AIS	Worth it?	Worth it?	Worth it?
Option 2b:	Feasible?	Feasible?	Feasible?
In-situ, Incremental Rebuild of the Site (using existing site footprint) GIS	Worth it?	Worth it?	Worth it?
Option 3a:	Feasible?	Feasible?	Feasible?
Offline Rebuild of Existing Site AIS	Worth it?	Worth it?	Worth it?
Option 3b: Offline Rebuild of Existing Site GIS	Feasible?	Feasible?	Feasible?
	Worth it?	Worth it?	Worth it?
Option 4: Other Please Specify	Feasible?	Feasible?	Feasible?
	Worth it?	Worth it?	Worth it?

please note - for the Asset Operations section in the survey, further two new questions have been added since the workshop Please let us know what else we should consider, using the link: Do you agree with our approach to optimisation? Do you see anything missing from your perspective?



Page 6 or 7 (DNO)

National Grid

17


Q&A and Poll

Asset Operations

11:00 - 11:10



Poll Questions




To what extent do you agree/disagree with the following statement:

"I broadly support the approach to a longer term focus on Asset Health."

- a) a) Agree
- b) b) Somewhat agree
- c) c) Neither agree nor disagree
- d) d) Somewhat disagree
- e) e) Disagree

To what extent do you agree/disagree with the following statement:



"I broadly support NGET's approach to managing risk and prioritisation, i.e. maintain levels of risk 'flat' at our overall network level' "

- a) a) Agree
- b) b) Somewhat agree
- c) c) Neither agree nor disagree
- d) d) Somewhat disagree
- e) e) Disagree

Session 3: Connections

Wayne Mullins - Connections Strategy Development Lead

11:10 - 11.30



We expect RIIO-T3 to have three main building blocks for connections, today we are focusing on how we set the baseline

Funding new connections & connections options

Baseline allowances

These allowances are made ahead of RIIO-T3 starting. They fund new connections and connections options at sites where we have high confidence in customer need and the costs of delivery.

Uncertainty mechanisms

Will be used to adjust the baseline allowances and deliver additional connections and connections options during RIIO-T3 using volume drivers and re-openers. For example, when new information about existing customers becomes available and new customers are contracted.

Encouraging service and delivery

3 Incentives

Incentives will encourage us to provide a high quality of service and efficient delivery of infrastructure fit for a low cost energy transition. The November 2023 Connections Action plan commits Ofgem to review connections incentives. The development of this component of the regulatory framework will lag others.

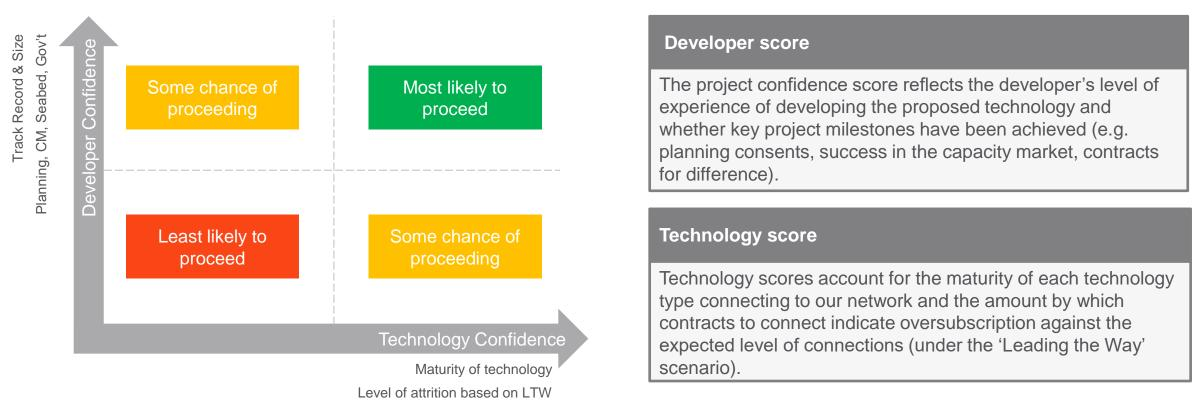
We have proposed to Ofgem that it reviews the operation of the components of its framework ahead of RIIO-T3 to reduce barriers to delivery at pace and ahead of need. It intends to publicly conclude on its methodology in May 2024.

Ofgem expects the baseline to include projects with high confidence in the need and the costs, that means there will be possibly greater reliance on uncertainty mechanisms during the period

National Grid

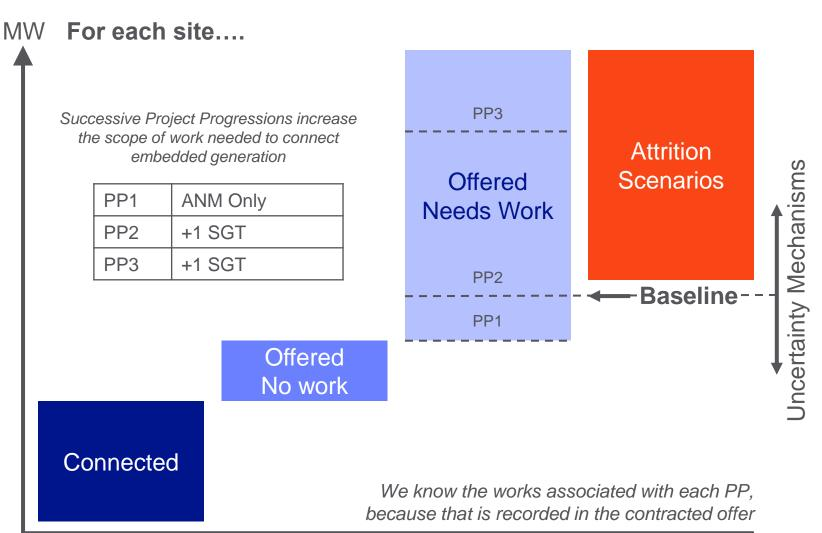
To build our baseline, we have developed a methodology to assess relative confidence that each contracted customer project will proceed

Relative confidence is determined from a combined 'developer' and 'technology' score. The methodology is consistent and will be repeated periodically to account for new information. It uses available information at a point in time. Some projects considered least likely to proceed may do so following future assessment. We will use the uncertainty mechanisms in the RIIO-ET3 regulatory framework to fund these projects.



For embedded generation, where technical limits have not addressed the DNO's need we have reviewed the level of capacity required post-attrition

- DNOs submit project progressions (PPs) for contracted embedded generation within their networks.
- The DNOs do not assume attrition.
- To avoid creating an investment plan that assumes all embedded generation will connect, we considered attrition based on that assumed in **transmission CPAs**.
- Four **attrition scenarios** reflecting impact of various technology types.
- We have selected the investment needed that most closely reflects the average need after attrition.
- If more embedded generation connects, this can either use headroom or trigger new investment funded by UMs.



National Grid

We are using a balanced scorecard to assess our overall confidence...

+

+

Technology Score (DNO) Technology Score – DNO Score DNO demand growth (e.g. 4.5 New GSPs) Projects from DNO for Compliance, Fault Level, 3.5 **Asset Upgrades** Customer specific demand Based on connections (e.g. Data customer technology Centres)

OR

Technology Score (EG)

- Based on the number of scenarios that capacity of the GSP is exceeded following attrition and the extent of this
- Each PP is scored between 0 and 5
- Greater confidence in the first PP (and associated scope) compared to the most recently received.

Project Score (Max 5)

Customer track record	Score
DNO	3.5

DNO's receive the highest score compared to other customer types due to their deliver track record

MilestoneScorePlanning2.0FID2.0

Other factors are considered for other non-DNO demand customers e.g. financial strength, if there's any Government support

Overall Confidence Score

RAG	Score
Green	>=8
Light Green	>=7
Amber	>=5
Light Red	>=4
Red	<4

For DNOs this means...

All contracts for demand growth and compliance will be included in our baseline submission with high confidence

A post-attrition (post Technical Limits) view of embedded generation will be in the baseline submission with most being at least medium confidence

National Grid

Ahead of our final submission we are considering where to draw the line to balance Ofgem's baseline expectation and drivers that are not yet clear

- Not all contracted investment will be included in our business plan submission for the baseline, as this would mean including some investments that have relatively low / lower confidence at this stage
- We are therefore working with Ofgem, and the other TO's, to developed a suite of **improved uncertainty mechanisms** to deal with change
- We believe these should be:
 - cost reflective to protect consumers and network companies
 - agile, so as not to introduce delay to commencing investment
 - facilitate anticipatory investment

Please let us know what else we should consider using the link:


- Have you any suggestions on our approach?
- (DNOs) What approaches do you use to assess the viability of generation looking to connect to your networks?

Page 8 or 9 (DNO)

Q&A and Poll

Connections

11:30 - 11:40



To what extent do you agree/disagree with the following statement:

"The customer confidence methodology is an appropriate way to identify the investments for the NGET T3 Baseline"

- a) Agree
- b) Somewhat agree
- c) Neither agree nor disagree
- d) Somewhat disagree
- e) Disagree

National Grid


To what extent do you agree/disagree with the following statement:

"I broadly support the way the described confidence methodology has been applied to DNO requested investments"

- a) Agree
- b) Somewhat agree
- c) Neither agree nor disagree
- d) Somewhat disagree
- e) Disagree

Break

11:40 - 11:50



Session 4: Responsible Business

Anna Turrell - Responsible Business Manager

11:50 - 12:10

Being a responsible business is at the heart of everything we do

Our environment



Deliver a clean energy future

- Invest in the decarbonisation of the future of energy
- Net zero carbon emissions
- Use **resources** responsibly
- Caring for the natural environment
- Adapt to climate change

Our customer and communities



Support a fair and affordable transition

- Support an affordable energy transition
- Accelerate **social mobility** in the communities we serve
- Engage directly in our communities through volunteering
- Act on feedback we receive from our **customers** on the service we provide

Our people



Build the net zero workforce

- **Invest in our people** & **build the skills needed** to deliver the clean energy future
- **Reflect the communities we serve**, especially ethnic & female representation
- Create an **inclusive culture**, where it is safe to speak up
- Lead the industry on colleague health & wellbeing
- Ensure all colleagues receive fair & equitable pay

- Network reliability
- Health & safety
- Digitalisation & innovation

Responsible Business fundamentals

Be a responsible business in our operations

- Supply chain engagement
- Cyber security & data protection
- Compliance & ethics

Our vision for sustainability in RIIO-T3

The investment NGET will deliver during the next price control and beyond is critical to turning the UK's Net Zero ambitions into reality. But the network we are building and the way in which we deliver that investment also needs to be sustainable.



Environmental sustainability

Our ambition is to achieve a net zero, nature positive future, respectful of planetary boundaries.

We stand at a critical juncture that demands action. The world is experiencing pressing concerns such as exceeding 1.5° C global warming, habitat and biodiversity loss and extinction, and the over consumption of resources.

Now is the time for our network and sector to go beyond responding and complying – to champion a transformative, positive trajectory.



Social sustainability

Our ambition is to **maximise the social value created** through our operations and new infrastructure to **leave a lasting**, **positive legacy for our communities**.

Aligned to business priorities and core values, we will focus on initiatives that benefit communities and wider society.

We will seek to mitigate the impacts and enhance the benefits of our work, gathering input from our stakeholders and communities to understand their needs and preferences and ensure that we do not leave anyone behind.



Our people: diversity, equity & inclusion



Diverse attraction & recruitment

- Reflect the communities we serve, especially ethnic & female representation
- Accelerate social mobility in the communities we serve
- Engage directly in our communities through volunteering

Please let us know what else we should consider using the link:

We want diverse representation at all levels of our organisation and that starts with inspiring the next generation – how can we best work with the industry to deliver skills and educational outreach in our communities?



Page 10



Invest in our people

Invest in our people & build the skills needed to deliver the clean energy future



Safe, inclusive culture

- Create an inclusive culture, where it is safe to speak up
- Lead the industry on colleague health & wellbeing
- Ensure all colleagues receive fair & equitable pay

National Grid

Our suppliers: sustainability in the supply chain

Please let us know what else we should consider using the link:

We want to maximise social value generated through supply chain management and procurement activities – how can we best collaborate, with the industry and more broadly, to achieve this?



Page 10



Ethical labour

Promote and respect the **human rights** of everyone working for us, or on our behalf, ensuring that they can expect decent working conditions, with the ability to work freely and receive fair pay in return



Local & diverse business

Maximisation of Social Value generated through supply chain management and procurement ctivities, by supporting **local and diverse suppliers**, helping to sustain and grow local markets and capabilities



Local skills development & employment

Generating **new or improved** skills and employment opportunities for local communities and/or identified, disadvantaged groups to deliver environmental, social and economic benefits



Community engagement

Enable and encourage staff on our contracts to **safely volunteer** within their community and/or participate in local support networks, particularly to help people in most **vulnerable groups** (at risk categories) and the **natural environment**

N

Our communities: social impact



We recognise the expertise, knowledge and ongoing work of the distribution networks to help overcome challenges faced by consumers in vulnerable situations – **how can we, as a TO, best support?**





Communities impacted by new transmission infrastructure

We will assign *investment in line with Government guidance* to deliver **local community benefits** and **regional socioeconomic outcomes**, informed by local needs analysis and stakeholder engagement



Communities impacted by other projects and operational activities

Continue to (self-)fund a **community-led grant scheme**, aligned to our strategic priorities:

- Education, skills & employment
 - Nature for communities
 - Local community benefits




Supporting wider society

We will invest in **skills and educational outreach** in our communities and supply chains to build resilient talent pipelines for the future workforce, focusing on **underrepresented groups**

Social value

Now, more than ever, we have a responsibility to demonstrate our contribution to society.



Our stakeholders expect us to have a **positive social impact** in the communities we operate in, and for the customers we serve, particularly in relation to the Great Grid Upgrade and our vision of being at the heart of a clean, fair and affordable energy future.

Independent experts and stakeholders have told us to:

- Promote a mindset shift
- Deliver meaningful outcomes
- Align with business priorities
- Engage stakeholders and communities
- Take a collaborative approach
- Focus on fairness
- Embed in decision-making
- Develop clear metrics

Q&A and Poll

Responsible Business

12:10 - 12:20



To what extent do you agree/disagree with the following statement:

"The commitments in our social sustainability strategy reflect the right level of ambition in the context of the scale and pace of work required to deliver the future network"

- a) Agree
- b) Somewhat agree
- c) Neither agree nor disagree
- d) Somewhat disagree
- e) Disagree

What do you see as the most important outcome(s) of our social sustainability strategy?

(Word cloud)

Session 5: Our Digital Strategy

Sarah Milton-Hunt – Chief Information and Digital Officer

12:20-12:35



Digital and Digitalisation – A shared understanding

Digital means different things to different people. To discuss we need a shared understanding of what digital and digitalisation is and means

• What is Digital?

Digital describes electronic technology that generates, stores and processes data in terms of positive and nonpositive states. Positive is expressed or represented by the number 1 and nonpositive by the number 0. Thus, data transmitted or stored with digital technology is expressed as a string of 0s and 1s. Each of these state digits is referred to as a bit; a string of bits that a computer can address individually as a group is a byte.

Before the digital age, electronic transmission was limited to analogue technology, which conveys data as electronic signals of varying frequency or amplitude added to carrier waves of a given frequency. Broadcast and phone transmission have conventionally used analogue technology.

The word digital can also, more broadly, apply to anything that's represented or processed by means of digital technology, such as virtual reality, audiobooks, digital music, mobile apps, digital art, digital communication, digital media, podcasts, and digital marketing.

• What is Digitisation? (Ofgem – Digitalisation Strategy and Action Plan Guidance)

The use of digital technologies to change an organisation's operating model and provide new revenue or equivalent value-creating opportunities; it is the process of moving to a digital business/organisation.

• What is Digitisation Strategy and Action Plan? (Ofgem – Digitalisation Strategy and Action Plan Guidance)

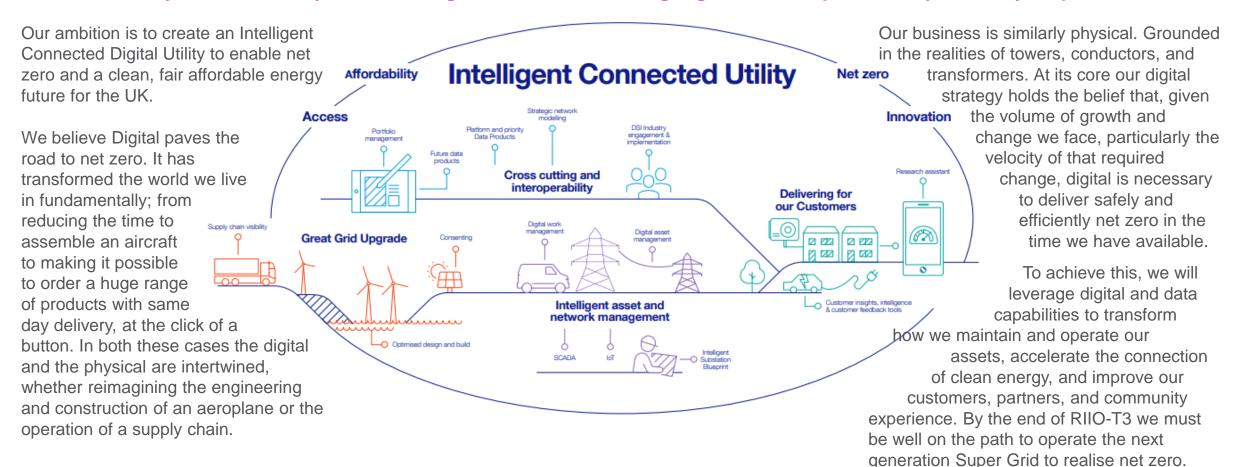
Strategy - The strategic approach taken by an organisation to digitalise its Products and Services and evidenced by the archive prepared and published by the Licensee in accordance with (License Conditions) – Minimum published every two years

Action Plan - An organisation's plan to digitalise its Products and Services prepared and published in accordance with (Special Conditions) – updated every six months

NGET Digitisation Strategy

Creating an Intelligent Connected Digital Utility to enable net zero and a clean, fair affordable energy future.

At its core our digital strategy holds the belief that, given the time available, digital is necessary to deliver net zero safely and efficiently, considering the volume of change, growth, and particularly, velocity required.

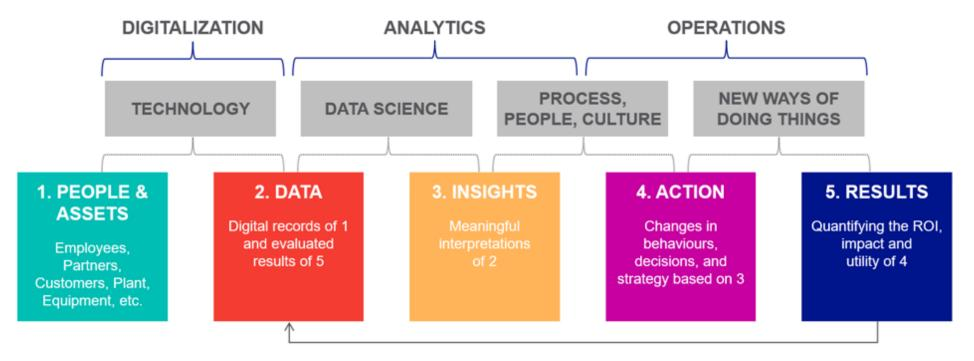


The Value of Digitalisation

Digital generates value when it enables us to work more efficiently, and Data is the lifeblood of Digital

The model below sets out the journey to becoming data centric organisation supporting Digitalisation

- 1. The work that people do and how assets operate are both digitised and in doing so create data.
- 2. The data is converted into insights through analytics.
- 3. Insights are used by people (and assets) within processes enabling them to work differently.
- 4. The insights drive informed action across strategies, decisions, and behaviours.
- 5. The value of doing this differently is assessed allowing ongoing improvement of the cycle.



NGET Digitisation in T3: Themes

Creating an Intelligent Connected Digital Utility to enable net zero and a clean, fair affordable energy future.

At its core our digital strategy holds the belief that, given the time available, digital is necessary to deliver net zero safely and efficiently, considering the volume of change, growth, and particularly, velocity required.

The following themes run throughout our T3 digitisation plans:

• Building on the Foundations of T2 Digitisation

Through T2 we have, and continue to, lay the digital foundations necessary for future growth and decarbonisation of the power system. This focused on four key delivery areas; The Great Grid upgrade, Delivering for our Customers, and Intelligent Assets and Network Management, and Data. T3 will continue investments in these areas to leverage more of the capabilities

• Digitisation and Securing Operational Technology (OT)

We are developing an intelligent substation architecture to transform its operations and meet the net zero goal. The implementation will focus on digitisation, interoperability, automation, observability, and predictive maintenance. Digitisation will replace analogue measured data with digital data, enabling real-time sharing between devices and substations. The intelligent substation architecture demonstrates our commitment to leveraging advanced commodity technologies to optimise operations, improve decision-making, and enhance cyber security.

Whole System Data Sharing

Energy systems are complex, and one component can trigger significant outcomes throughout. Without a Whole System understanding of the interconnected elements, there is a heightened risk of costly disruptions, system unreliability, and dissatisfied consumers. Prioritising interoperability between the components in the system - electricity, gas, transmission, distribution and between energy networks and other parts of our public infrastructure – will accelerate progress towards net zero

Digital Strategy - Open discussion

We'd like to get your thoughts:

1. What do you see as the key areas the industry needs to focus digitisation on?

It may be helpful to think of your response under any of the following themes:

- Customers and stakeholders
- Volume of change facing the energy industry to meet net zero
- Safety and cyber
- Management and control for reliability and resilience for change

Please raise your hand (alternatively scan to provide your feedback)



Digital Strategy - Open discussion

We'd like to get your thoughts:

2. What do you need from us as Transmission Operator (TO) to help meet whole system digitisation?

It may be helpful to think of your response under any of the following themes:

- Customers and stakeholders
- Volume of change facing the energy industry to meet net zero
- Safety and cyber
- Management and control for reliability and resilience for change

Please raise your hand (alternatively scan to provide your feedback)



Digital Strategy - Open discussion

We'd like to get your thoughts:

3. What do you need from us as Transmission Operator to help meet your digitisation strategy?

It may be helpful to think of your response under any of the following themes:

- Customers and stakeholders
- Volume of change facing the energy industry to meet net zero
- Safety and cyber
- Management and control for reliability and resilience for change

Please raise your hand (alternatively scan to provide your feedback)



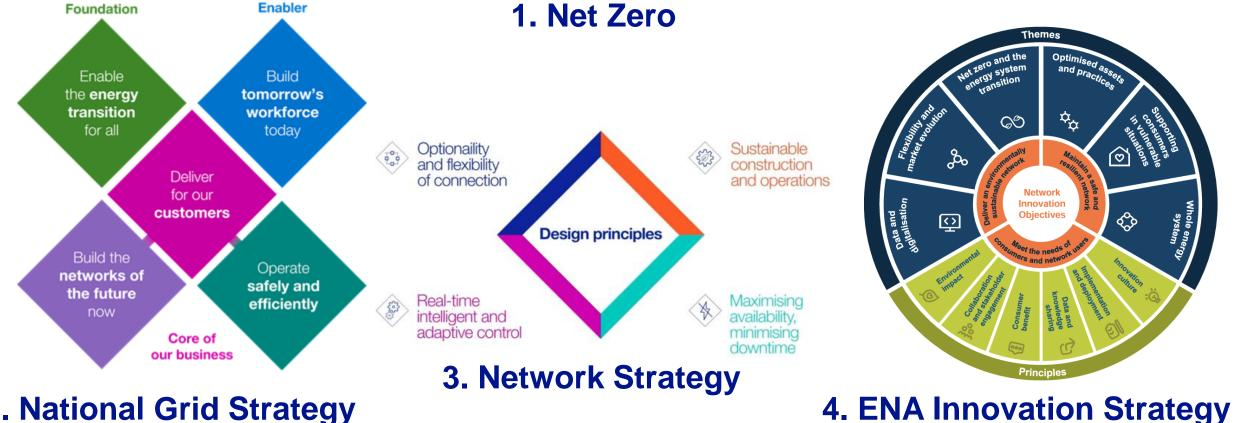
Session 6: Our Innovation Strategy Gary Stockdale - Innovation Manager

12:45 - 13:00



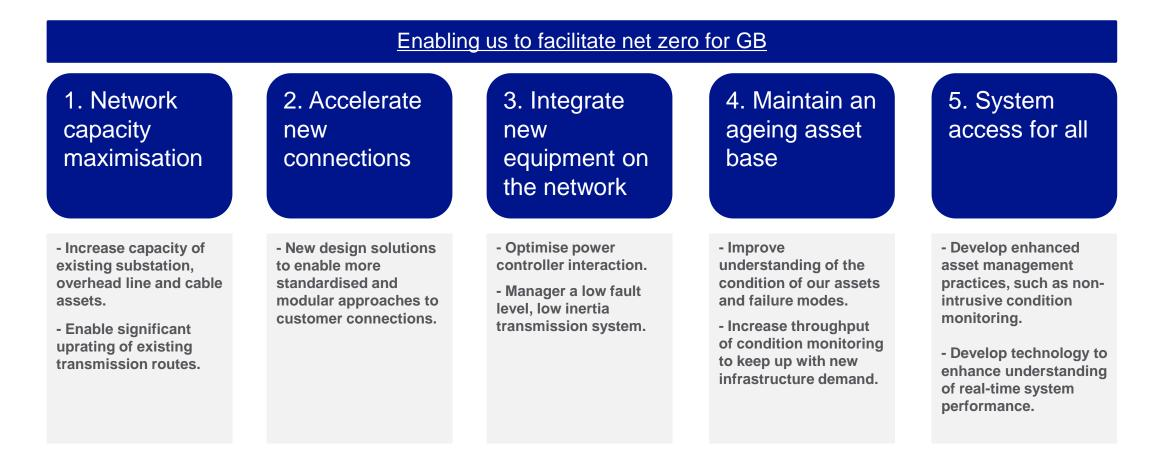
Strategic Context for Innovation





2. National Grid Strategy

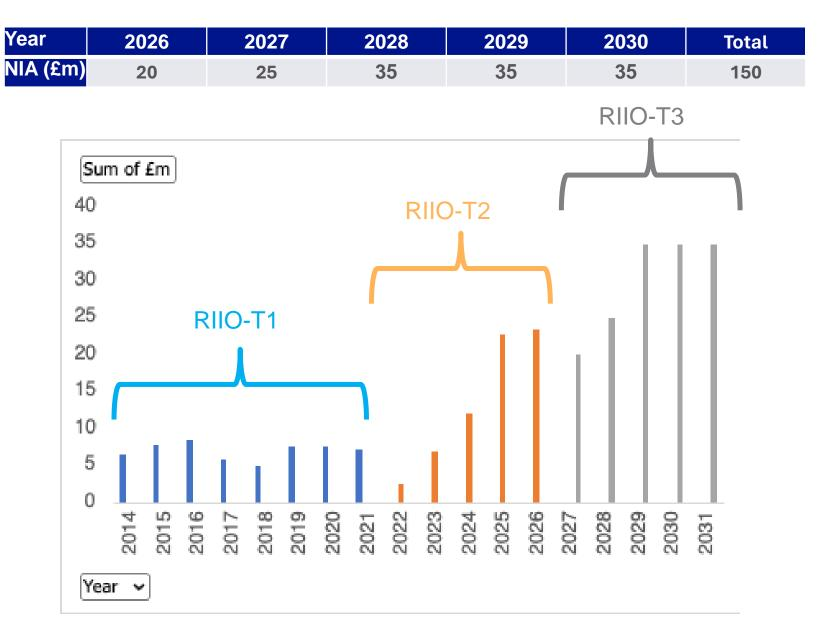
NGET Innovation Engineering Outcomes



NGET Innovation Engineering Outcomes

Enabling us to facilitate net zero for GB		Enabling us to decarbonize our own operations		
6. Whole energy systems	7. New onshore/ offshorenetworkcapacity	8. Reduce / remove SF6	9. Reduce construction emissions	10. Maintain network resilience
 Digitalise processes for design, development, construction, maintenance and operation of the network. Improve approach to evaluating the societal impact of NGET activities. 	 Increased capacity/lower cost onshore transmission routes. Explore ultra-high voltage technology for onshore network. Develop offshore high voltage direct current (HVDC) technology and our modelling 	 SF6 alternatives, retrofilling assets and new gases. Leak detection and repair. Lifecycle management. 	 Low carbon materials for construction. Novel construction techniques. Reduce waste from construction. Increase speed of construction without compromise to safety and quality. 	 Operational technology cyber security: automated detection and management. Understand and develop mitigation measures for network and asset resilience in the face of climate change.
- Develop and understand capabilities of whole energy system modelling.	capability. - Improved data and insights to speed up consenting.	Page 12 Please let us know what else we should consider using the link:		
al Grid		Are there any engineering outcomes missing that NGET should consider innovating in?		

Funding Proposals for RIIO-T3



Stakeholder Support

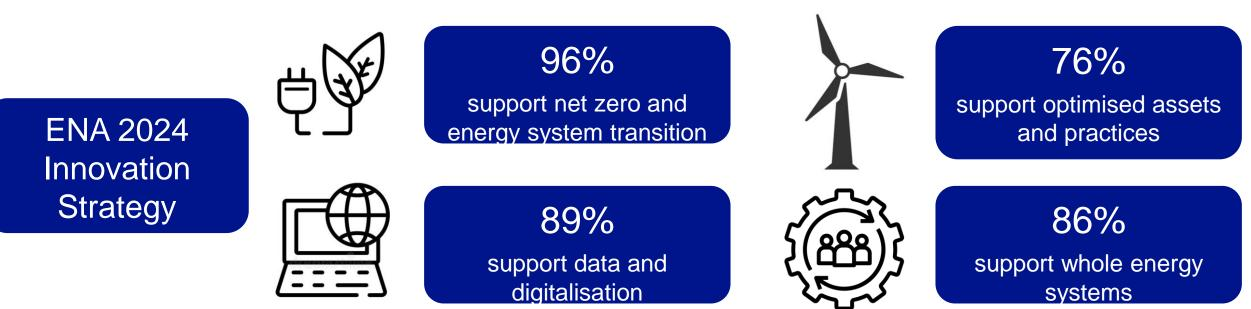
Pathway to net zero events



86% support R&D in network efficiency and safety



91% support making electricity system greener




Q&A and Poll Our Innovation Strategy

13:00 - 13:10


nationalgrid





In our innovation strategy, we have 10 engineering outcomes (7 to enable the transition to net zero, 3 to decarbonise our operations). Do you consider this number of focus areas as:

- a) Too many
- b) About right
- c) Too few
- d) Don't know



Please select the 3 innovation engineering outcomes you consider as most important, for NGET to enable the transition to net zero

- a) Accelerate new connections
- c) Maintain an aging asset base
- e) Network capacity maximisation
- g) Reduce / remove SF6
- i) System access for all


- b) Integrate new equipment onto the network
- d) Maintain network resilience
- f) New on / offshore network capacity
- h) Reduce construction emissions
- j) Whole energy systems

Close and Next steps

Akram Farook

13:00 - 13:10





Continuing the discussion via our link...



Please let us know what else we should consider using the link/QR code

- Network Design
- Asset Operations
- Connections
- Responsible Business
- IT & Digital
- Innovation

1. Is there anything you'd like us to consider in the approaches you heard today?

2. Is there anything we've missed?

Final Poll



On a scale of 1 to 5, where 1 is extremely dissatisfied and 5 is extremely satisfied:

How satisfied are you that you were able to input/ask questions today?

- 1. Extremely satisfied
- 2. Satisfied
- 3. Neither satisfied, nor dissatisfied
- 4. Dissatisfied
- 5. Extremely dissatisfied

Continuing the discussion... next steps



We will

- Share answers to all questions raised today
- Connect those who wish to follow up on specific topics (Please use link)
- Continue with bi-laterals and workshops
- Playback our T3 plans in Autumn

Thank you for your time, feedback and participation

QR code and link



https://re-url.uk/WI3D

nationalgrid