









Investing in Infrastructure Seminar

25 January 2023



Welcome & Introduction

Fraser Hughes Nick Ashworth GI IO

National Grid





Corporates Market Cap

>\$1tn

Members

AUM >**\$100bn**

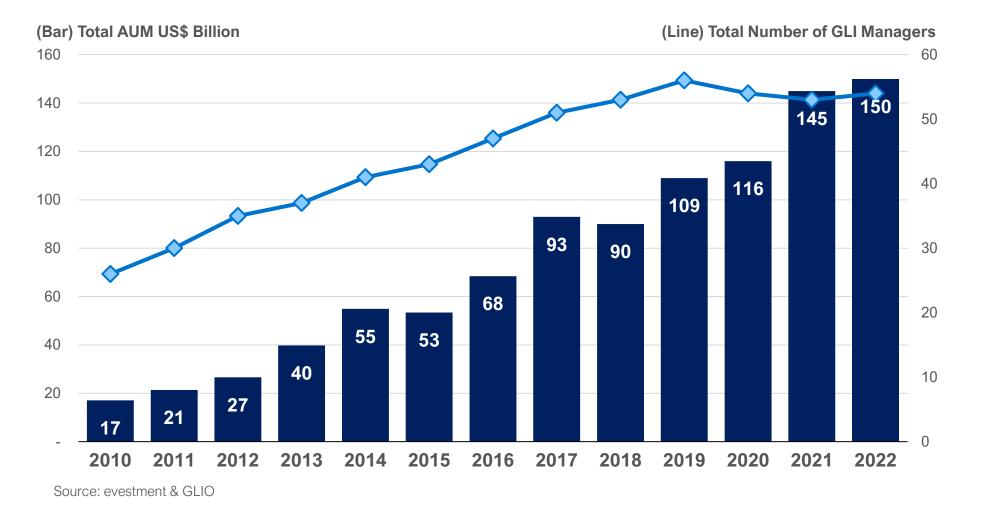


Asset class AUM growth



Growth of Global Listed Infrastructure

Assets/Funds under Management (US\$bn)





Future of Energy Infrastructure

John Pettigrew National Grid, CEO Premier Miton

Jim Wright







The Importance of Infrastructure Allocations

MODERATOR Anish Butani bfinance



PANELISTS David Bentley ATLAS Infrastructure

Thomas Symons WTW



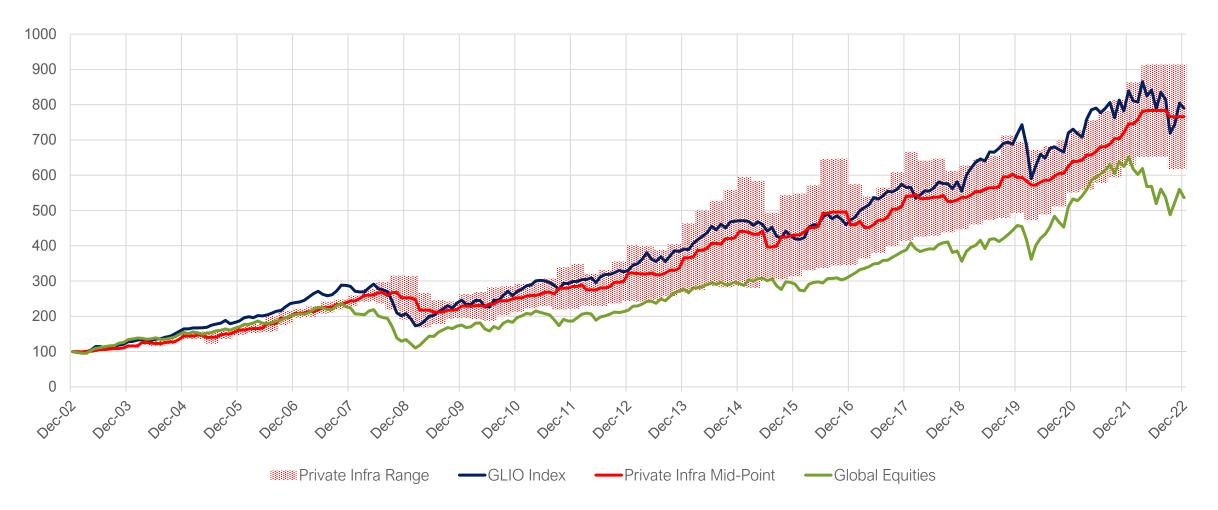


Listed vs Unlisted Infrastructure



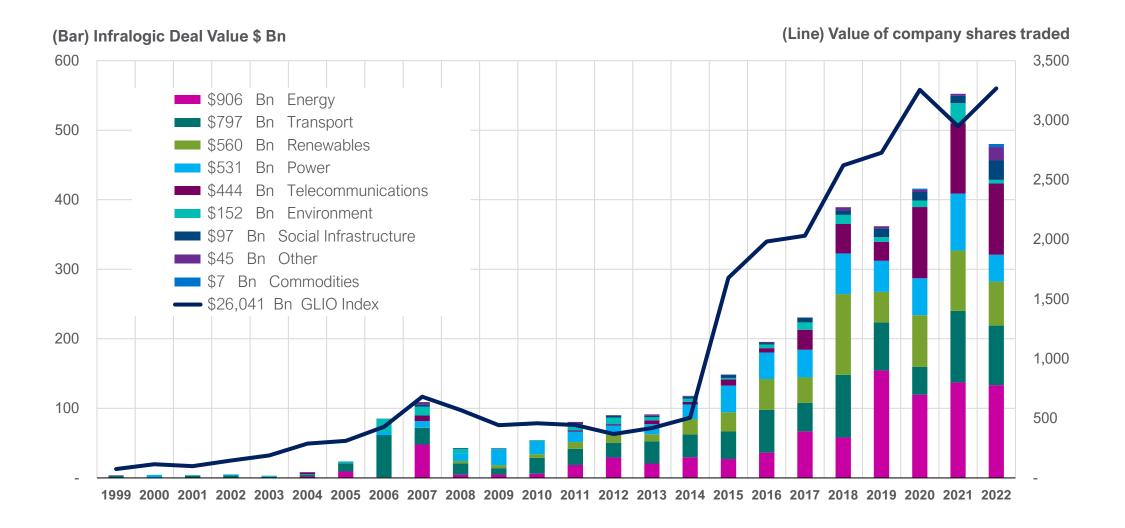
GLIO Index v Private Infrastructure

High-Low range of Cambridge, EDHECInfra 300 & Preqin

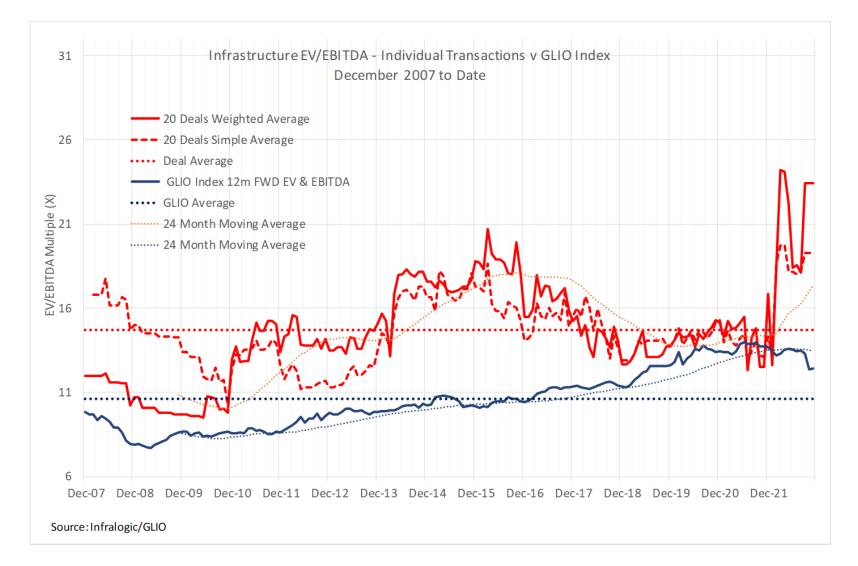


Liquidity Listed vs Unlisted Infra





EV/EBITDA multiples



GLIO Index (Blue line) =

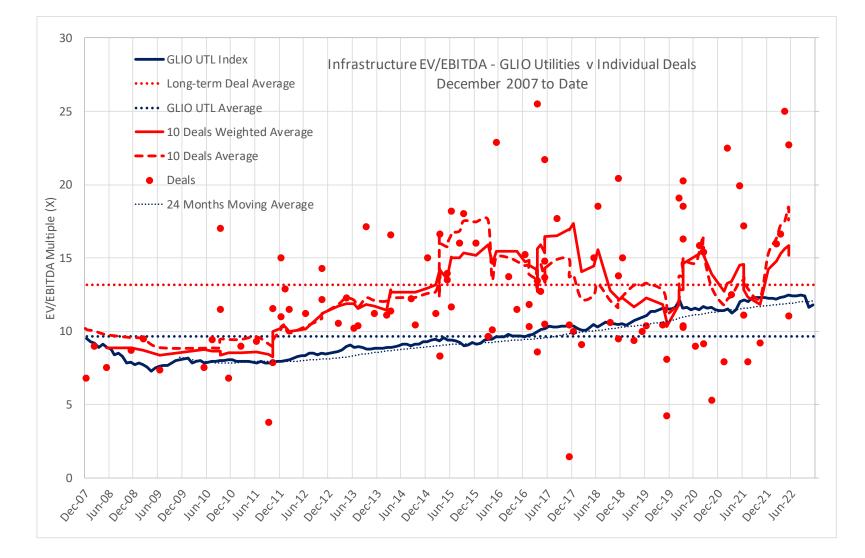
weighted average 12m Forward EV/EBITDA (x) multiple of the constituent companies

20 Deals (Red line) =

rolling weighted average EV/EBITDA (x) of the latest 20 developed market asset deals in utilities, energy transportation, renewables, transport and telecom infrastructure (covering approx. \$650bn of deals)

EV/EBITDA multiples

GLIO national**grid**



GLIO Index (Blue line) =

weighted average 12m Forward EV/EBITDA (x) multiple of the constituent companies

10 Deals (Red line) =

rolling weighted average EV/EBITDA (x) of the latest 10 developed market utility asset deals



ESG in Infrastructure Investing

MODERATOR Matthew Brundle EVORA Global



PANELISTS
Georgia Hall
Maple-Brown Abbott

Guy MacKenzie BlackRock





25 January 2023

ESG financial performance summary

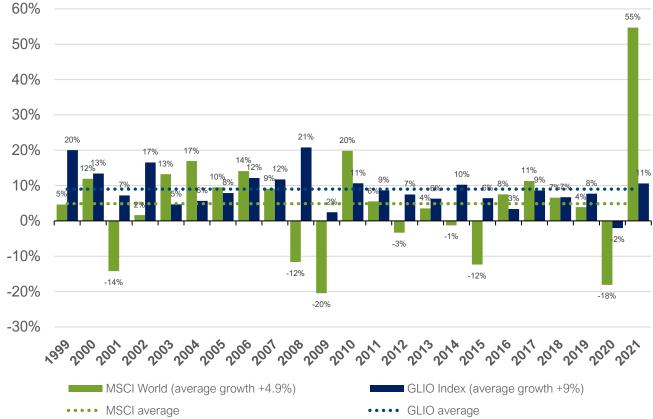
Global ESG Indices

Listed Infrastructure vs Equities in 2022



Year-on-Year EBITDA Growth

GLIO Index vs Global Equities





School GLIO



nationalgrid







GLI101

